


Flow2 Stairlift

FOR CURVED AND COMPLEX STAIRCASES




Access BDD are one of Europe's leading suppliers of stairlifts, platform lifts and home lift solutions.

FOR CURVED AND COMPLEX STAIRCASES

The award-winning Flow2 stairlift can be truly considered one of the world's leading stairlifts. Unlike some stairlifts, the Flow2 is fitted onto your staircase and not your wall allowing the lift to be installed quickly, easily and with minimal disruption to your home.

Manufactured using the very latest technology, the Flow2 can be installed on nearly any type of staircase. The automatic swivel and levelling technology (ASL) allows the Flow2 to be fitted on staircases as narrow as 610mm. This feature, unique to the Flow2, enables your stairlift to turn while in motion, making it one of the most adaptable stairlifts in the world.

It's all about you Designed with you in mind, the Flow2 has an ergonomically-shaped seat which provides you with an enjoyable and comfortable ride. The Flow2 is available in a number of finishes and colour options that allow you to match it to the style of your home. Choose from fabric, vinyl and leather seat covers and a range of different rail colours. Compact and Discreet When not in use the Flow2 is folded away to only 340mm on any landing, out of the way of other staircase users. The Flow2 has a single discreet rail that closely follows the line of your stairs and can be fitted on either side of your staircase. Safety Your safety is of paramount important to us. The Flow2 stairlift is certified to machine directive 2006/42/EG and BS EN 81-40. The seat is adjusted in height so you can get on and off safely at the top or bottom landing. During travel the seat belt and optional wrap-around armrests keep you secure on the stairlift. If the Flow2 encounters an obstacle during travel, it will safely come to a stop. The stairlift is battery operated, which means you can still use it during a power cut.




The Flow2 single rail stairlift is the market leader when it comes to curved stairlifts and is the smartest lift of its type.





I'm really pleased and very happy with the style of my Flow2 stairlift. I'm over moon that I don't have to walk up and down the stairs anymore, I'm over the moon with the whole thing."



ADVANCED SWIVEL AND LEVELING TECHNOLOGY

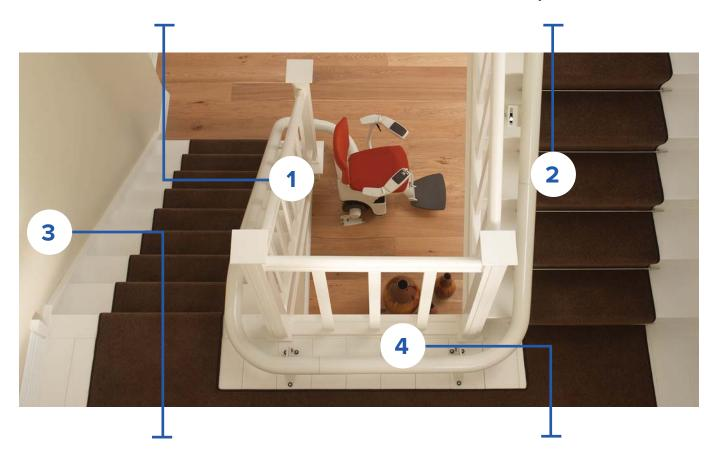
ASL technology enables the Flow2 stairlift to rotate and stay perfectly level while in motion. By rotating during travel, you're always in the safest and most comfortable position.

The seat is always in the correct position to get on and off safely

The Flow2 swivels as it travels, this means that getting on and off the lift at either end of the staircase is quick and easy. At the top of the staircase the seat can rotate away from the open staircase, allowing a safe exit from the seat.

Constantly working to save you time and provide safety and comfort

ASL Technology operates while the lift is moving. Therefore you avoid additional stops and swivel movements at the beginning, during and at the end of the ride. This saves time and provides additional safety and comfort. The lift really moves in one "Flow".

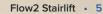


Internal or external rail on the narrowest and steepest stairs

Even in cases where the staircase is narrow and steep, the Flow2 can be installed closer to the step and on either side of the staircase. Your stairlift will be less obtrusive and your staircase remains accessible for other family members in your home.

Unique technology that can only be found with the Flow2

Your well-being is important to us – when you choose ASL technology the footrest swivels with the seat ensuring your legs and feet remain in a natural and comfortable position, relieving any additional strain on your joints.



ASI

TECHNOLOGY

ASL technology allows the rail to be kept as low as 62mm on a wide variety of staircase styles and configurations.

THE PARTY OF




CORULINATION CONTRACTOR OF THE PARTY OF THE

Options IT'S ALL ABOUT YOU

When you choose the Flow2 stairlift, you ensure the best fit for your staircase. With a rail that is only 80mm in diameter, this stairlift can be custom-crafted to fit almost any staircase.

Rail

Standard Drop Nose



The standard drop nose is the perfect solution if there is an obstruction such as a door near to the bottom of the stairs. The drop nose requires just 175mm of space from the bottom step.

Vertical 'Short-Start' Drop Nose



Where space is even tighter at the bottom the 'short-start' drop nose can be installed, needing only 100mm of space from the bottom step.

Horizontal Overrun



Where you have extra space at the bottom of the stairs the horizontal overrun allows the chair to be parked away from the bottom step.

Parking Curve



A parking curve allows the chair to be parked neatly out of the way of the stairs.

Colour



Grey White/Grey



Beige/Brown



Brown/Grey

Upholstery

Vinyl:









Red

Grey


Maroon

Sisal

Fabric:







Dark Brown

Beige

Red

Elegant Leather:









Aubergine-Beige

Addergine Deige



Brown-Beige


Brown-Cognac

Brown-Grey

Red-Beige

Deluxe Leather:







Beige Dark Brown


Dark Red

Armrest

Straight



Curved



Joystick

Choice of two simple-to-use arm-mounted joysticks:

Joystick



Ergonomic Rocker Switch



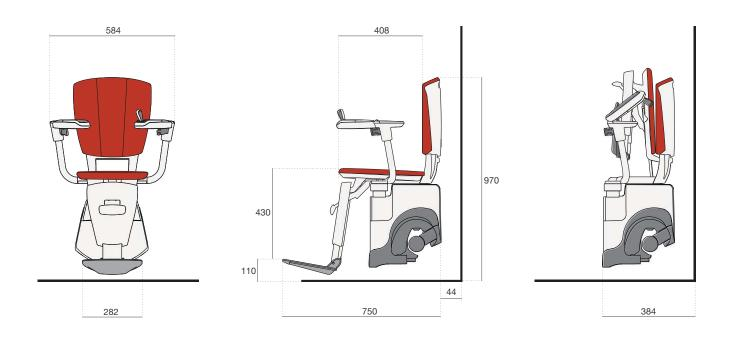
Using a series of bespoke curves and 180° bends, the Flow2 rail can be installed on multiple floors up to a total rail length of 34m.







The Flow2 stairlift can be installed on staircases as narrow as 610mm and as steep as 70°.



Specification

Speed:	Max 0.15m/s
Drive Type:	Rack and pinion
Motor Wattage:	350W – Drive Motor 350W – Horizontal Motor
Weight Capacity:	125kg
Batteries:	2 x 12V batteries; total 24V
Operation:	Joystick control as standard
Staircase Incline:	Up to 70°
Certification:	Machine Directive 2006/42/EG BS EN 81-40
Automatic Stop:	Yes
Footrest:	Yes
Retractable Safety Belt:	Yes

For over 30 years, Access BDD have specialised in making life easier for both private and public customers.

Manufacturer of stairlifts, inclined platform lifts, vertical platform lifts and home elevators, Access BDD believe that the ability to move around freely shouldn't be something that is taken for granted. Through our wealth of knowledge and experience we have become one of the world's leading suppliers of accessibility products.

Through our wide array of customisable options on all of our products you can rest assured your new lift will seamlessly fit into your home or building.

Our extensive engineering heritage means we precisely develop our products to be industry-leading whilst conforming to all relevant safety guidelines. We design our products to be installed quickly and with minimal of fuss.



The Flow2 stairlift is one of the most reliable products I've had the pleasure of working with."

When you choose an Access BDD product, you're choosing:

- Industry leading company with a wealth of experience
- Safety and reliability
- Technological innovation



For over 30 years we have specialised in making life easier for both private and public customers.





Your local dealer is:







Access BDD

Unit E3 Eagle Court
De Havilland Avenue
Preston Farm Business Park
Stockton-on-Tees
TS18 3TB
United Kingdom

Telephone +44 1642 853 650

Email info@accessbdd.com

www.accessbdd.com